EFFICIENT INSTALLATIONS





RESIDUAL CURRENT CIRCUIT BREAKERS **TYPE F - NFIF**

- **RELEVANT FOR** PROTECTION WHEN USING WASHING MACHINES, VACUUM CLEANERS, DISHWASHERS, HEATING PUMPS, LIGHTING SYSTEMS
- CAPABLE OF DETECTING MIXED FREQUENCIES UP TO 1 KHz



RESIDUAL CURRENT CIRCUIT BREAKERS

NFIF

FEATURES

- ISKRA NFIF ARE TYPE F RESIDUAL CURRENT CIRCUIT BREAKERS (RCCB) FOR WHICH TRIPPING IS ENSURED AS FOR TYPE A AND IN ADDITION FOR RESIDUAL CURRENTS WITH MIXED FREQUENCIES THAT CAN RESULT FROM SINGLE-PHASE ELECTRICAL LOADS WITH FREQUENCY INVERTERS.
- INTENDED FOR PROTECTION WHEN USING WASHING MACHINES, VACUUM CLEANERS, DISHWASHERS, HEATING PUMPS, LIGHTING SYSTEMS ...
- CAPABLE OF DETECTING MIXED FREQUENCIES UP TO 1 KHz
- THE TRIPPING CHARACTERISTIC OF TYPE F IS NOT INFLUENCED BY SMOOTH D.C. RESIDUAL CURRENTS UP TO 10 mA.
- FUNCTIONS OF DETECTION, EVALUATION AND INTERRUPTION FOR TYPE F RESIDUAL CURRENTS DO NOT DEPEND ON THE LINE VOLTAGE.
- VERSIONS:
 - NFI2F, NFI4F: SHORT-TIME DELAY TRIPPING
 - NFI2FS, NFI4FS: SELECTIVE TYPE
- + INCREASED UNWANTED TRIPPING AND SURGE CURRENT WITHSTAND CAPABILITY WITH CURRENT WAVEFORM 8/20 μs UP to 3 kA
- OPTIONAL OPERATING POSITION
- DEGREE OF PROTECTION IP20; AFTER INSTALLATION IN A DISTRIBUTION BOX IP40.





OTHER TYPES AVAILABLE

TYPE AC, A: **SWITCH WITH INSTANTANEOUS TRIPPING**. TYPE AC IS SENSITIVE TO RESIDUAL SINUSOIDAL ALTERNATING CURRENTS ONLY AND TYPE A IS SENSITIVE TO RESIDUAL SINUSOIDAL ALTERNATING CURRENTS AND RESIDUAL PULSATING DIRECT CURRENTS.

TYPE S: A SWITCH WITH DELAYED BREAK ENABLING SELECTIVITY REGARDING A GENERAL TYPE AND A SHORT-TIME DELAYED TYPE (TYPE G) CONNECTED ON THE LOAD SIDE. BREAK TIME IS LONGER THAN 40 ms. SWITCHES EXCEL IN HIGH RESISTANCE TO SURGE CURRENTS (UP TO 3 kA), WHICH PREVENT UNWANTED TRIPPINGS. THEIR RATED CURRENTS ARE FROM 25 TO 100 A, AND RATED RESIDUAL CURRENTS ARE 100, 300 AND 500 mA. THIS IS TYPE A, AND CUSTOMER CAN CHOOSE BETWEEN NFI2S TWO-POLE AND NFI4S FOUR-POLE SWITCHES.

TYPE G: A SHORT-TIME DELAYED BREAKING CHARACTERISTIC (MINIMUM NON-ACTUATING PERIOD IS 10 Ms). THE SWITCHES ARE RESISTANT TO UNWANTED TRIPPING AT CURRENT IMPULSES AND HAVE SURGE CURRENT WITHSTAND CAPABILITY UP TO 3 kA. THEIR RATED CURRENTS ARE FROM 25 TO 100 A, AND RATED RESIDUAL CURRENTS ARE 30, 100, 300 AND 500 mA. THIS IS TYPE A, AND CUSTOMER CAN CHOOSE BETWEEN NFI2K TWO-POLE AND NFI4K FOUR-POLE SWITCHES.

ALL TYPES ARE VDE APPROVED.

RESIDUAL CURRENT CIRCUIT BREAKERS

NFIF

TECHNICAL DATA			NFI2F NFI2FS	NFI4F NFI4FS
GENERAL				
STANDARD			IEC/EN 61008, IEC/EN 62423	
NO. OF POLES			2	4
RATED VOLTAGE	Un	V	230	400
RATED IMPULSE VOLTAGE	U_{imp}	kV	4	
RATED FREQUENCY	f	Hz	50	
RATED CURRENT	I _n	А	25, 40, 63, 80, 100	
RATED RESIDUAL OPERATING CURRENT	$I_{\Delta n}$	mA	30, 100, 300, 500	
FREQUENCY RESPONSE RANGE	f	Hz	0 - 1000	
RATED MAKING AND BREAKING CAPACITY = RATED RESIDUAL MAKING AND BREAKING CAPACITY	$\boldsymbol{I}_m = \boldsymbol{I}_{\Delta m}$	A	800 (I _n = 16 - 80 A) 1000 (I _n = 100 A)	
MAX. BACK-UP FUSE SHORT-CIRCUIT CURRENT	l _v	A	63 (I _n = 25 - 40 A) 80 (I _n = 63, 80 A) 100 (I _n = 100 A)	
TERMINAL CAPACITY	S	mm²	1 35	
MAX. BREAK TIMES		ms	NFI2F, NFI4F: $1 \times I_{an} \le 300 \text{ ms}; 5 \times I_{an} \le 40 \text{ ms}$ NFI2FS, NFI4FS: $1 \times I_{an} \le 500 \text{ ms}; 5 \times I_{an} \le 150 \text{ ms}$	
MIN. NON-OPERATING TIMES	ms		NFI2F, NFI4F: 10 ms NFI2FS, NFI4FS: 40 ms	
MAINS CONNECTION			EITHER TOP OR BOTTOM	
AMBIENT TEMPERATURE	°C		-25 +40	
STORAGE TEMPERATURE		°C	-35 +60	
TIGHTENING TORQUE		Nm	2.0	

Note: Rated frequency 60 Hz on request.



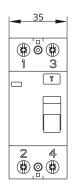


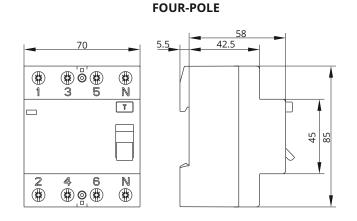
RESIDUAL CURRENT CIRCUIT BREAKERS

NFIF

DIMENSIONS

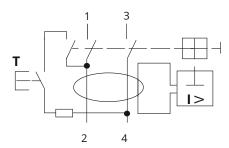
TWO-POLE



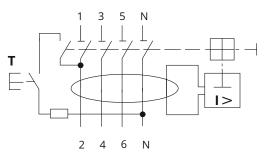


SHEMATICS

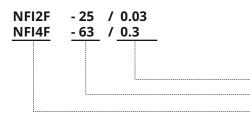
TWO-POLE







ORDERING DATA



RATED RESIDUAL OPERATING CURRENT $I_{\scriptscriptstyle\Delta n}$ (A) RATED CURRENT $I_{\scriptscriptstyle n}$ (A) TYPE



Iskra, d.d. Stegne 21 SI-1000 Ljubljana, Slovenia

Phone: +386 (0) 1 51 31 000 Fax: +386 (0) 1 51 11 532 www.iskra.eu

• Published by Iskra, d. d. • May 3.0 April 2017